

CASA JAZZ

Design cooker hood for connection to the ventilation unit or separate installation





CASA Jazz

Design cooker hood CASA Jazz fits perfectly in modern kitchens. Together with your home's ventilation system, it guarantees fresh indoor air and energy-efficient, balanced ventilation in your home.

Jazz can be connected directly to R2/R3 Smart ventilation unit or mounted below the cabinet in apartment blocks or family homes. The smooth surfaces and washproof metal grease filters are easy to keep clean. The lighting in the hood is made up of maintenance-free LED lights with adjustable brightness. The cooker hood with voltage protection (24 V) is equipped with a main transformer – its power consumption is therefore low and the hood is always safe for the user. All electrical connections are located above the hood and are therefore quick and easy to connect during the installation phase. The hood is also equipped with a function for up to 10 hours of summer cooling, which can be easily selected from the hood.

Control of ventilation units

A Smart ventilation unit can be controlled from the Jazz cooker hood (away/home/boost). Jazz is installed under ventilation unit R2 (M-model) or R3 (L/R-model) or installed separately between kitchen cabinets. The ventilation unit automatically compensates for the air removed via the cooker hood, preventing under-pressure in your home when cooking. The cooker hood has a high cooking odour catching capacity and works effectively even with low air volumes of exhaust, which provides good compensation. It is possible to control an older AC ventilation unit using the ITFC transformer available as an accessory.

Control of roof fan

The Jazz cooker hood can be used to directly control a modern EC roof fan. Older AC-operated roof fans can be controlled using the ITFC transformer available as an accessory.

Controlling the hood's fan unit/house fan

The cooker hood can be used to directly control the very quiet Twist fan unit (TTEC). Twist can be used to replace the roof fans in small houses.

Safera Safety stove guard

The Jazz cooker hood can be equipped with the Safera Safety stove guard. The stove guard helps to protect against the usual kitchen accidents by preventing the cooker from being left unsupervised while in use and cutting the power if you forget to turn off the stove. On the Safera models of Jazz, the stove guard is preinstalled in the cooker hood and mounted under the cooker hood. In addition to this, a power control unit that is approved for use (3-phase or 1-phase) is needed. Swegon also recommends installing a water leakage monitor (SA1).

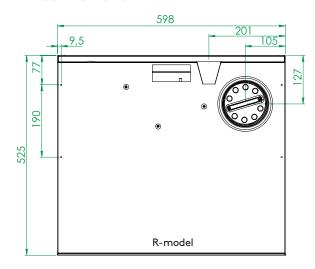
- 1 Excellent cooking odour catching capability: 77 %, 30 l/s/108 m³/h
- 2 Capacitive touch screen
- The Safera safe operation feature is available.
- 4 Maintenance-free LED lighting, adjustable brightness.
- 5 Installed below R2/R3 Smart ventilation unit or separately
- 6 White and stainless steel
- 7 Available width 600 mm

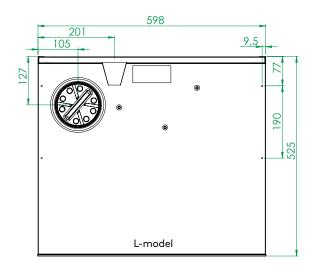


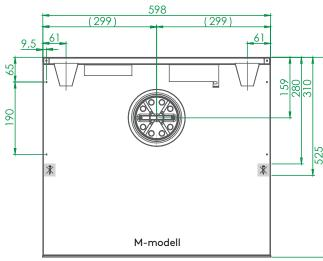
Technical data

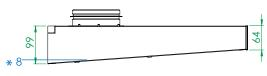
Dimensions

Jazz Smart



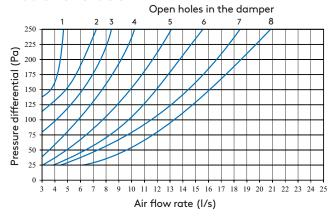




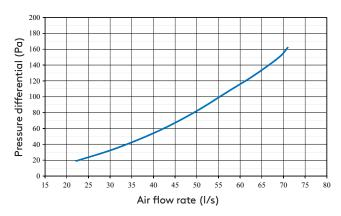


*Grease filters distance from the edge

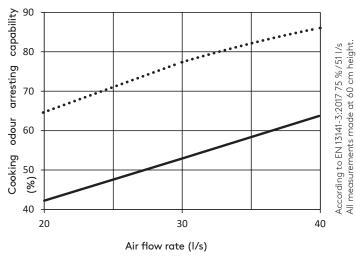
Basic ventilation



Boosted ventilation



Cooking odour arresting capability




Complies with the IEC 61591:2005 standard.

Complies with the EN13141-3:2017 standard.



Colours



Models

		CASA JAZZ SMART		
	CASA ventilation unit	•		
	Centralised ventilation systems	-		
	Centralised ventilation systems (Free Flow)	-		
	EC external fan	•		
	AC external fan	O *		
	Width mm	600		
	Height of front panel mm	64		
	Depth mm	525		
	Electrical connection	Ventilation unit contact/plug		
	Colour/material	White/stainless steel		
	Lighting	LED (4000K)		
	Control panel	Capacitive touch screen		
	Grease filter	2 stainless steel filters		
	Damper	•		
	Electronic timer	•		
	Fan speed	3 speeds		
	Smoke extractor	_		
	Silencer box	_		
	Duct enclosure	_		
	Safera safety technology	O also integrated with an extinguisher		
	Installation method	Between kitchen cabinets/below R3		
	Safety voltage	•		
	Provision to control the damper with a separate switch	•		
	Indicating signal for the damper position	•		

Standard O Possible - Not	oossible * ILVA transformer as accessory (ITFC)
---------------------------	---

Cooker hood CASA Jazz, product codes							
Code	Product	Code	Product				
PJV6L(S)*	Jazz Smart, white 600 mm left	632039	Safera power control unit 3-phase FI model				
PJV6R(S)*	Jazz Smart, white 600mm right	632037	Safera power control unit 1-phase FI model				
PJR6L(S)*	Jazz Smart, stainless steel 600 mm left	632040	Safera power control unit 3-phase perilex SE model				
PJR6R(S)*	Jazz Smart, råstfritt stål 600mm right	632038	Safera power control unit 1-phase 25A SE/NO model				
PJV6M(S)*		SA1	Safera water leakage monitor				
	middle (R2)	Power 24 V 20 W	Power supply SET/actuator				
PJR6M (S)*	Jazz Smart, stainless steel 600 mm, duct connection in the middle (R2)						
ITFC	Transformer unit for AC control						
CHR	Auxiliary relay 230 V for controlling actuators / Safera alarm signal						

^{*} Product code without letter S = cooker hood without stove guard

Product code ending with letter S = cooker hood with stove guard

Feel good **inside**



